

A Collective Review of Completed Research Projects Evaluating the Effectiveness of the Interactive Metronome as an Occupational Therapy Intervention PO 5052

Leonard G. Trujillo, PhD., OTR/L, FAOTA

Leonard G Trujillo, OTR/L, FAOTA Department of Occupational Therapy East Carolina University Greenville, North Carolina 27858 252.744.6195

trujillol@ecu.edu

ABSTRACT

Purpose: The purpose of this project was to compile the different pilot studies that have been conducted of the last 5 years in regard to using the Interactive Metronome and identify the strengths and weakness of the outcomes and feasibility of using the Interactive Metronome as a viable treatment modality in the clinic.

INTRODUCTION

Interactive Metronome: Interactive Metronome® (IM) is a switch-activated computer program that uses the brains neuroplasticity to improve coordination and timing. IM relies on the body's internal rhythm and reaction to feedback in order to retrain the brain for motor behavior.

Stroke: Stroke is the leading cause of disability in the United States. With new technology, more individuals are surviving stroke, which is driving up healthcare costs. Specifically, occupational therapists focus on upper extremity functioning, fine motor skills, and cognitive functioning for participation in activities of daily living (ADLs) and other occupations, which makes IM a valuable tool in occupational therapy.

METHODS & INSTRUMENTATION

Each of the studies that were conducted were done follow the same methods and design. A baseline pre test was given on each participant. These included the IM Long Form and different standardized instruments. The most consistent of these was the Nine Hole Peg test; which was used with all groups of participants and studies. In addition each participant followed preestablished protocol. The protocols were established based on a piloted project measuring stamina and endurance of 12 individuals over the age of 65 as well as length of time constraints established by third party payers. In addition surveys identifying personal opinion of the participants perception of change were conducted.

DISCUSSION

It might be inferred that the IM is a justifiable intervention to use with individuals post-stroke for improving fine motor capabilities. While no statistical significance was found for the NHPT, the t-value was notable and finings identified were very close to being significant. However, the data is still clinically meaningful because it suggests a correlation between using the IM and improved scores on the NHPT. While this trend in improvement still needs to be researched further, it suggests that there may be increased fine motor function after using IM. The survey indicated an overall perception by the participants' belief that the IM is an effective treatment in therapy. Results of the survey showed that the participants would be willing to continue use of the IM, even if it required a reasonable fee. While this trend in improvement still needs to be researched further, it suggests that there may be increased fine motor function after using IM.

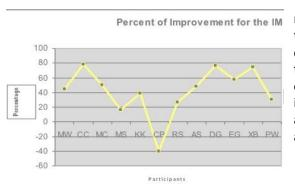
The researcher notes that while the IM can be shown to be an effective modality for use in clinic settings it should be used in conjunction with more occupational based interventions.

REFERENCES

- Interactive Metronome, Inc. (2007). Interactive Metronome® Provider Training Manual. Sunrise, FL: Interactive Metronome, Inc..
- Slye, A.L. (2010). Comparing Outcomes for Normal Aging and Post Stroke Populations in Interactive Metronome Therapy (Unpublished master's thesis). East Carolina University, Greenville, NC.
- Ain, D. A. (2007). Motor assessments. In I. E. Asher (Ed.), Occupational therapy assessment tools: An annotated index (3rd ed., pp. 281-352). Bethesda, MD: AOTA Press
- Interactive Metronome (2004). IM Certified Provider Basic Training Course and Resource Binder. Weston, Florida: IM publications
- Law, M., Baptiste, S., Carswell, A., McCall, M. A., Polatajko, H., Pollock, N. (1998).
 Canadian occupational performance measure (3rd ed.). Ottawa, Canada: CAOT Publications ACE

RESULTS of Multiple Pilots

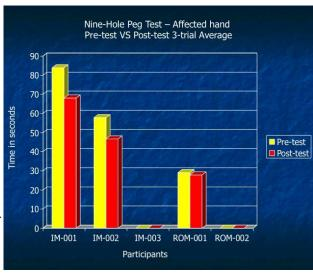
Measurement on IM Change



This study looked at normal individuals over the age of 55 and compared pre and post test IM scores and those of the NHPT. Notable improvements ave. 24% and above were achieved.



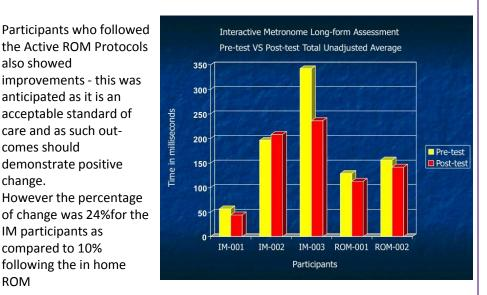
This study compared those clients following standard of care Active ROM exercise program compared to those who received the IM for 8 sessions. Data from this pilot study indicated that participants made significant improvements as measured by the NHPT as well as the IM Long Form.



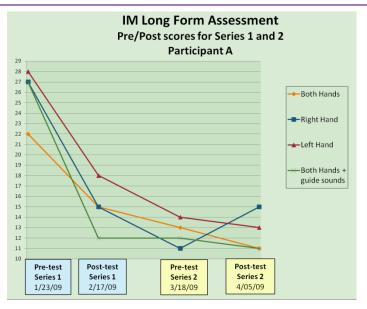
the Active ROM Protocols also showed improvements - this was anticipated as it is an acceptable standard of care and as such outcomes should demonstrate positive change. However the percentage of change was 24% for the IM participants as compared to 10%

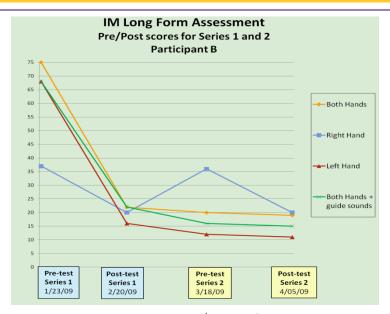
following the in home

ROM

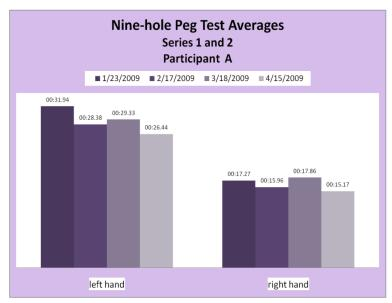


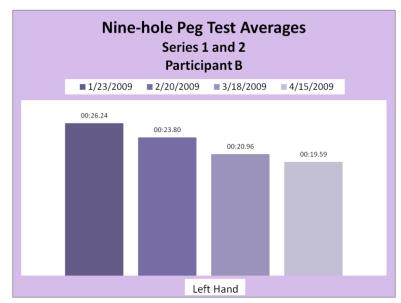
RESULTS of Multiple Pilots





This study looked at 2 CVA cases – Both making notable changes with 30 days longevity retest and 2nd series of IM provided demonstrated performance improvement





RESULTS of Multiple Pilots

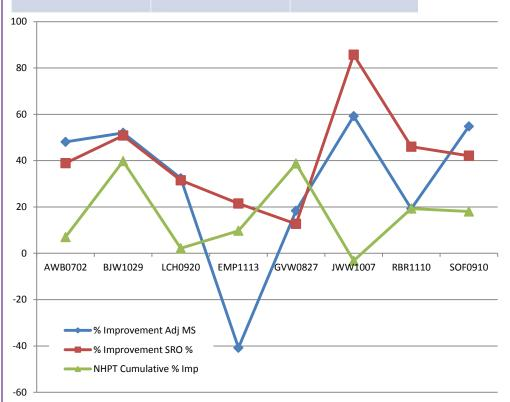
Results: Descriptive Statistics

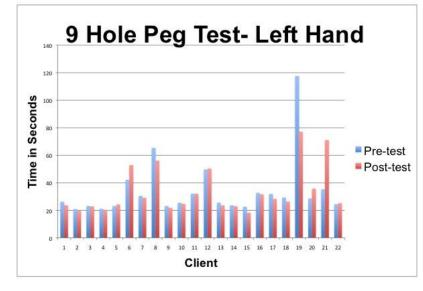
	Post CVA	Healthy Individuals
Mean % Improvement Adj MS Average	30.4%	53.7%
Mean % Improvement on SRO %	41.1 %	56.9%
Mean % NHPT Cumulative Improvement	16-4 %	26.5%

Positive outcomes in both Post CVA and Healthy Individual groups No significant differences in percentage of improvement between groups

Indicates IM may be just as effective with individuals who are post-CVA as in healthy aging individuals

Low to no correlation between LFA and NHPT





The sample size for this subtest was 22. These subjects were able to complete both the pre and post tests for the NHPT. Subjects who could not complete both were omitted. The t-value came close to being statistically significant at 0.896. While not statistically significant, this does suggest a correlation between using the IM improved scores on the NHPT.